

020-1100 Remote Pull Handle

020-1150 Two Point Free-Float Pull Handle



This product is designed for entrance doors on RV and specialty vehicles where it is desirable to have the exterior handle remotely mounted from the inside release and rotary latch. It features a large automotive styled exterior pull handle and is adaptable for power locking.

 Entrance and compartment doors with thickness of 2.00" (50.8mm) minimum

FEATURES/BENEFITS:

- Automotive style pull handle and latch mechanism
- Smooth opening/closing action
- Comfortable finger access
- Adaptable for power door lock actuation
- Non-handed design
- The pull handle can also be mounted in vertical or horizontal orientation
- Molded gasket for flange of housing and paddle leg provides resistance to water infiltration



Tri*Mark* Corporation

500 Bailey Avenue P.O. Box 350 New Hampton, Iowa 50659 United States

Tel: 641-394-3188 Fax: 641-394-2392 1-800-447-0343 www.trimarkcorp.com

Tri Mark Europe

Cedar Court
Walker road
Bardon Hill
Coalville LE67 1TU
United Kingdom
Tel: +44(0)1530 512460

Fax: +44(0)1530 512461 www.trimarkeu.com



020-1100 Remote Pull Handle

AVAILABLE:

- Master keyed lock key cylinder
- Lock can be keyed to match other TriMark door products with KeyOne[™] Plus for a single-key system, keyed alike or provided non-locking

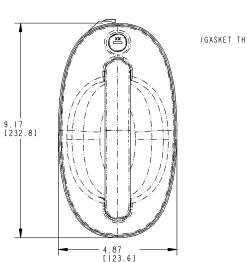


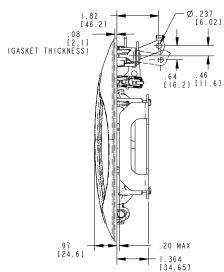
INSTALLATION:

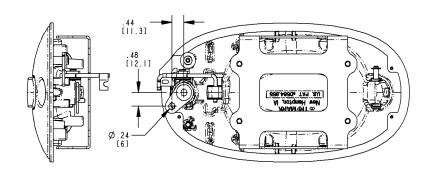
- Easy to install with (4) #8-32 UNC mounting screws (not included)
- Recommended mounting torque 30 in-lbs (3.4 N-m)

MATERIAL:

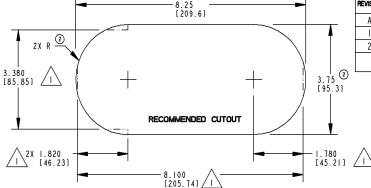
- Sturdy die cast zinc alloy paddle and housing
- Molded gaskets (included)







For more information visit www.trimarkcorp.com



020-1150 Two Point Free-Float Pull Handle




FINISH:

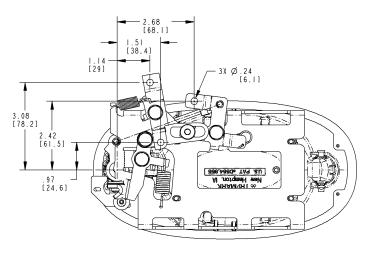
- Black powder coated housing with black powder coated paddle or chrome plated paddle
- · Optional chrome plated housing

NOTE: The 020-1150 is not available for sale to the ambulance market or any patient transport vehicle until further notice.

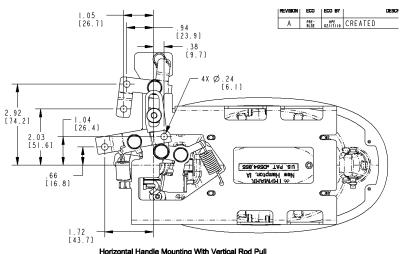
Individual part dimensions are for reference only. Refer to individual part drawings for complete dimensions, specifications, and installation procedures. Engineering assistance and application drawings are available.

Design Patent No. D564,855

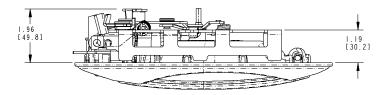


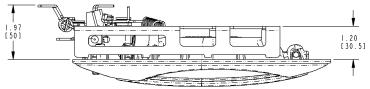


Horizontal Handle Mounting With Horizontal Rod Pull



Horizontal Handle Mounting With Vertical Rod Pull





CAUTION: Applications of this product may fall within the requirements of FMVSS 206 and SAE J839 safety standards. These safety related requirements are dependent on door application, e.g. front and rear hinged doors, sliding doors, or hinged upward swinging doors. The entire door hardware system must be included in the design/analysis process latch, handle, lock mechanism, cables/rods/linkages, fasteners, hinges, etc. This ensures compatibility of all components within the hardware system. If FMVSS 206 is a requirement, then all of the components within the door system must comply with strength, inertia and locking requirements as specified within the Standard. Note that this product complies with FMVSS 206 when tested in accordance with SAE J839 and that this product meets FMVSS 206 locking requirements and may be used in FMVSS 206 applications pending Tri*Mark* application approval.